











2020 Decking Balustrade & Porches Collection

Decking

Porches, Gallows & Pineboard

We have everything you need, available from your local distributors.





Our Outdoor Range

We have designed and developed our range of decking balustrades to perfectly complement both your garden and your home. Designed to work with your decking, the balustrade systems have been created to be easy to install, long lasting, stylish and beautiful.

Core Deck

The Core Deck range features all timber components in a variety of styles. From the simple modern Stop Chamfered or Square Softwood to the traditional Turned Softwood or American Softwood, the Core Deck range comes in designs and fixing methods to complement any home.

Stop Chamfered Softwood	04
Turned Softwood	05
Square Softwood	06
American Softwood	07

Iron Deck

The new combined Iron Deck range has been developed to give a completely different look and feel to our other systems. Utilising a mix of wood and metal the Bow and Eden aluminium ranges feature modern styled spindles to give individual balustrade solutions. The Tuscany and Traditional designs both feature steel spindles in classic designs.

Bow	08
Eden	09
Tuscany	10
Traditional	11

Clear Deck

Clear Deck features either wood or aluminium rails and uprights and mixes them with high quality glass infills to give a modern contemporary style perfect for the consumer who wants something different.

Softwood Modern	12 13
Accessories	
Fittings and Parts	14

Porches

Panels and Treads

Flat Roof Canopy	17
Apex Canopy	18



14

Core Deck - Stop Chamfered Softwood



Simple stylish and robust our Stop Chamfered range whilst looking great also can last in any weather.
The perfect accompaniment to any garden.



Universal Hand & Baserails (Treated Pine)

c	ODE	SIZE (mm)	QTY.
1HD	VEW1.8	1800 x 63 x 28	1
DHI	IEW2.4	2400 x 63 x 28	1
D	HU18	1800 x 68 x 44	1
D	HU24	2400 x 68 x 44	1

Spindles (Treated Pine)

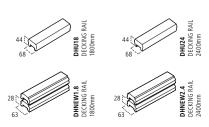
	CODE	SIZE (mm)	QTY.
Ī	DEDST9041P	895 x 41 x 41	1
	41PBTR	895 x 41 x 41	1
	41PBTR1100	895 x 41 x 41	1

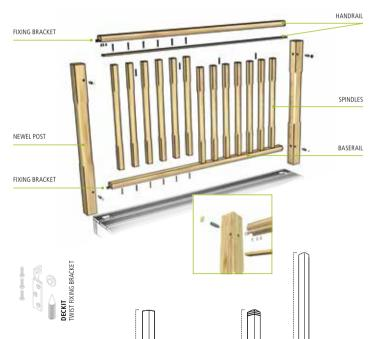
Newel Posts (Treated Pine)

CODE	SIZE (mm)	QTY.
DEP12BLANK	1250 x 82 x 82	1
DEP12STCH	1250 x 82 x 82	1
DEP15STCH	1500 x 82 x 82	1
DEP12CB	1250 x 82 x 82	1
DEP15CB	1500 x 82 x 82	1
DEP24CB	2400 x 82 x 82	1

Fixings (Zinc Steel)

CODE	SIZE (mm)	QTY.
DECKIT		- 1





455

220

285

505

1500

DECK POST STOP CHAMFERED

250 x 82 x 82mm

1250

DECK POST STOP CHAMFERED 1500 x 82 x 82mm

STOP CHAMFFERRED TREATED DECK SPINDLE

DEDST9041P STOP CHAMFFER 895 x 41 x 41mm DECK POST CHAMFERED & BEADED

2400

DECK POST CHAMFERED & BEADED

1500 x 82 x 82mm

1500

DECK POST CHAMFERED & BEADED

Your garden may change with the seasons but our turned decking range remains a timeless classic. It's one of our most versatile designs and works beautifully in gardens of all shapes and sizes.



435

275



HANDRAIL FIXING BRACKET SPINDLES NEWEL POST BASERAIL FIXING BRACKET 102 185 185 565 565 EDWARDIAN TREATED DECK SPINDLE DECKING NEWEL INC. CAP 1500 x 82 x 82mm DECKING NEWEL INC. CAP 1250 x 82 x 82mm 645

Universal Hand & Baserails (Treated Pine)

CODE	SIZE (mm)	QTY.
DHNEW1.8	1800 x 63 x 28	1
DHNEW2.4	2400 x 63 x 28	1
DHU18	1800 x 68 x 44	1
DHU24	2400 x 68 x 44	1

Spindles (Treated Pine)

CODE	SIZE (mm)	QTY.
DED90	900 x 41 x 41	1

Newel Posts (Treated Pine)

CODE	SIZE (mm)	QTY.
DEP12CAP	1250 x 82 x 82	1
DEP15CAP	1500 x 82 x 82	1

Fixings (Zinc Steel)

CODE	SIZE (mm)	QTY.
DECKIT	_	1

Core Deck - Square Softwood



If you're looking for straight forward elegance then our Square softwood range is perfect. Made from high quality pine it combines design and functionality.



Universal Hand & Baserails (Treated Pine)

HANDRAIL

SPINDLES

BASERAIL

CODE	SIZE (mm)	QTY.
DHNEW1.8	1800 x 63 x 28	1
DHNEW2.4	2400 x 63 x 28	1
DHU18	1800 x 68 x 44	1
DHU24	2400 x 68 x 44	1

Spindles (Treated Pine)

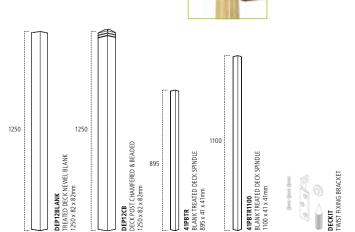
CODE	SIZE (mm)	QTY.
41PBTR	895 x 41 x 41	1
41PBTR1100	1100 x 41 x 41	1

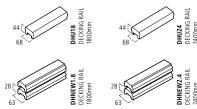
Newel Posts (Treated Pine)

CODE	SIZE (mm)	QTY.
DEP12BLANK	1250 x 82 x 82	1
DEP12CB	1250 x 82 x 82	1

Fixings (Zinc Steel)

CODE	SIZE (mm)	QTY.
DECKIT	_	1





FIXING BRACKET

NEWEL POST

FIXING BRACKET

Core Deck - American Softwood

Recalling the simple utility and rustic appeal of the nineteenth century Shaker style our American range is a perfect combination of durability and colonial heritage.





TOP RAIL FIXING BRACKET FIXING BRACKET SPINDLES REWEL POST

Top & Baserails (Treated Pine)

CODE	SIZE (mm)	QTY.
DCMR	1795 x 35 x 88	1

Capping Rail (Treated Pine)

CODE	SIZE (mm)	QTY.
DCAP18	1750 x 80 x 26	1

Spindles (Treated Pine)

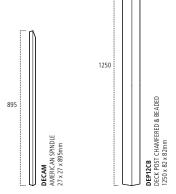
CODE	SIZE (mm)	QTY.
DECAM	27 x 27 x 895	1

Newel Post (Treated Pine)

CODE	SIZE (mm)	QTY.
DEP12CB	1250 x 82 x 82	1

Fixing Brackets (ABS)

CODE	SIZE (mm)	QTY.
DCVPR	97 v 62 v 12	1 Dair









CAP18
LEARVIEW CAPPING RAIL
6×80×1750mm

Iron Deck - Bow



These eye-catching balusters are the perfect way to customise your decking project. Their elegant curves give substance to your balustrade and jet-black finish brings style to your garden.



Top & Baserails (Treated Pine)

CODE	SIZE (mm)	QTY.
DCMR	1795 x 35 x 88	1

Capping Rail (Treated Pine)

CODE	SIZE (mm)	QTY.
DCAP18	1750 x 80 x 26	1

Spindles (Aluminium)

CODE	SIZE (mm)	QTY.
DFK-BOW	820 x 26 x 6	5

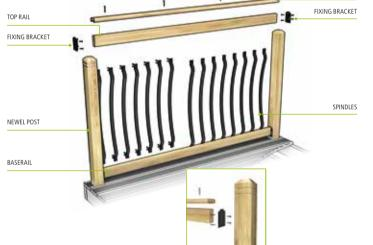
Newel Post (Treated Pine)

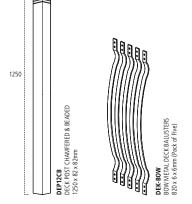
CODE	SIZE (mm)	QTY.
DEP12CB	1250 x 82 x 82	1

Fixing Brackets (ABS)

CODE	SIZE (mm)	QTY.
DCVRB	97 x 62 x 12	1 Pair

ALUMINIUM IS BLACK POWDER COATED.











CAPPING RAIL

With the same frame and newels as the Bow range, the Eden spindles give a subtle difference in style. Perfect for the discerning gardener.





CAPPING RAIL FIXING BRACKET TOP RAIL FIXING BRACKET SPINDLES NEWEL POST BASERAIL

Top & Baserails (Treated Pine)

CODE	SIZE (mm)	QTY.
DCMR	1795 x 35 x 88	1

Capping Rail (Treated Pine)

CODE	SIZE (mm)	QTY.
DCAP18	1750 x 80 x 26	1

Spindles (Aluminium)

CODE	SIZE (mm)	QTY.
DFK-FDFN	820 x 26 x 6	5

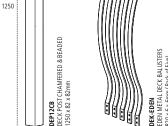
Newel Post (Treated Pine)

CODE	SIZE (mm)	QTY.
DEP12CB	1250 x 82 x 82	1

Fixing Brackets (ABS)

CODE	SIZE (mm)	QTY.
DCVRB	97 x 62 x 12	1 Pair

ALUMINIUM IS BLACK POWDER COATED.













Iron Deck - Tuscany



Made from high quality steel and powder coated for durability the Tuscany range of decking spindles add style and character to any garden.

Utilising our standard newels and an easy to use pre-drilled rail, Tuscany is both simple and beautiful.



Top & Baserails (Treated Pine)

CODE	SIZE (mm)	QTY.
DCDR	1800 x 36 x 84	2

Spindles (Powder Coated Steel)

CODE	SIZE (mm)	QTY.
TCPK*	17 (diameter) x 810	15

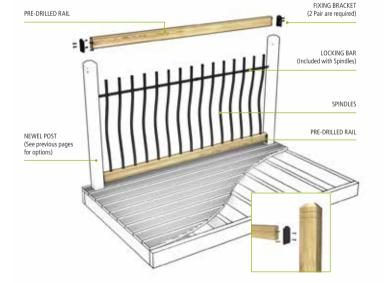
Fixing Brackets (ABS)

CODE	SIZE (mm)	QTY.
DCVRB	97 x 62 x 12	1 Pair

*Including locking bar.

STEEL IS BLACK POWDER COATED.

Note: Newel posts and cap rail sold seperately.







Any questions? Please call our technical helpline: Freephone 0800 085 3475



Find a comprehensive range of fitting guides at: cheshiremouldings.co.uk

Iron Deck - Traditional

Made from high quality powder coated steel these spindles offer strength and style whilst providing a modern look and feel to decking.

A stunning combination of metal and wood. Utilising easy to use rails, the Traditional range combines style and simplicity.







Top & Baserails (Treated Pine)

CODE	SIZE (mm)	QTY.
DCDR	1800 x 36 x 84	2

Spindles (Powder Coated Steel)

CODE	SIZE (mm)	QTY.
TDPK	17 (diameter) x 810	15

Fixing Brackets (ABS)

CODE	SIZE (mm)	QTY.
DCVRB	97 x 62 x 12	1 Pair

STEEL IS BLACK POWDER COATED.

Note: Newel posts and cap rail sold seperately.



Visit our online planning service to help you and your customers. **cheshiremouldings.co.uk**



Any questions? Please call our technical helpline: Freephone 0800 085 3475



Find a comprehensive range of fitting guides at: cheshiremouldings.co.uk

Clear Deck - Softwood



Softwood blends the natural warmth of quality timber with glass balusters for a deck that blends traditional and modern. The result is a beautifully framed panoramic view of your entire garden.



Top & Baserails (Treated Pine)

CODE	SIZE (mm)	QTY.
DCLRAIL	1795 x 28 x 85	1

Capping Rail (Treated Pine)

CODE	SIZE (mm)	QTY.
DCAP18	1750 x 80 x 26	1

Glass Panels (Tempered Glass)

CODE	SIZE (mm)	QTY.
DCLPAN	8 x 150 x 820	7

The Clear Deck Softwood system can be used with either the square newel post and end cap or stop chamfered newel post.

Newel Posts (Treated Pine)

CODE	SIZE (mm)	QTY.
DEP12BLANK	1250 x 82 x 82	1
DEP12CB	1250 x 82 x 82	1

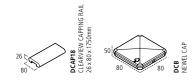
Newel Cap (Powder Coated Zinc)

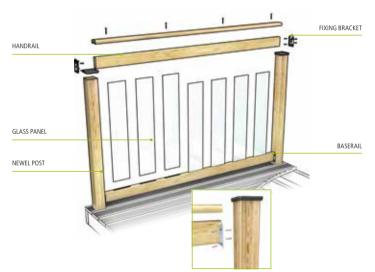
CODE	SIZE (mm)	QTY.
DCB	80 x 80 x 50	1

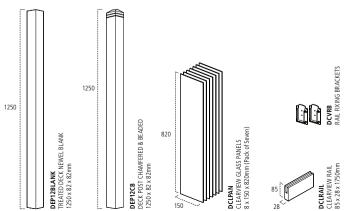
ZINC IS BLACK POWDER COATED.

Fixing Brackets (ABS)

CODE	SIZE (mm)	QTY.
DCVPR	97 v 62 v 12	1 Pair







Our low maintenance aluminium extrusion balustrade system boasts zinc brackets and a hardwearing powder coated exterior for an ultra-modern, sleek finish. It's simple to install and can be combined with our other decking ranges for extended flexibility.



1800

ALUMINIUM UNIVERSAL RAIL



FIXING BRACKET HANDRAIL GLASS PANEL BASERAIL NEWEL POST or use with Softwood Newel Posts.

1250

ALUMINIUM NEWEL POST INCLUDES THREADED BAR

Top & Baserails (Aluminium)

CODE	SIZE (mm)	QTY.
MTGR	1800 x 55 x 60	1

Glass Panels (Tempered Glass)

CODE	SIZE (mm)	QTY.
DCLPAN	8 x 150 x 820	7

Newel Post (Aluminium)

CODE	SIZE (mm)	QTY.
MTPST	1200 x 82 x 82	1

Fixings

	CODE	SIZE (mm)	QTY.
Т	MTRB	95 x 58 x 40	1 Pair
	MTBASE	98 x 98 x 33.5	1
	MTNCAP	80 x 80 x 50	1

The glass panels and aluminium rails can also be used with our softwood newels for a different style. Simply use the appropriate fixing kit and newel post.

Clear Deck - Softwood Elements

CODE	SIZE (mm)	QTY.
DEP12CB	1250 x 82 x 82	1
MTRRER	95 v 58 v 40	1 Pair



or use with Aluminium Newel Posts. Their with screws

NEWEL BASE CONNECTOR



CLEARVIEW GLASS PANELS 8 x 150 x 820mm (Pack of Seven

DECK POST CHAMFERED & BEADED

1250 x 82 x 82mm

Fittings and Parts

We provide a wide range of decking fittings and parts. In line with our commitment to quality, all of our components are designed to last.

Fixing Kit

A universal secure fastening solution for decking handrails. Makes fitting a decking handrail to a newel post easier. Use the correct fixing kit for your system.

Caps

Our range of caps are all made to be long lasting and durable. Choose from a range of styles to match your decking.

Panels and Treads

Decking panels and decking treads are a great solution to add style to your decking area. The decking fence panels work great on their own or with decking spindles.

Cross Hatch Decking Panel Sunburst Decking Panel

Pine 3 & 5 Tread Decking Strings

Made using treated pine and allows you to create steps to various levels of decking with great ease. Our decking treads are the foundation for your decking's steps, just use decking boards to complete.

SIZE (mm)

1130 x 760 x 38

Deck Panels TIMBER / FINISH

TREATED PINE

TREATED PINE	DEHAT	1135 x 760 x 38	1
			DESUN
/			

CODE

DESUN

130 x 760 x 38mm

Caps

TIMBER / FINISH	CODE	SIZE (mm)	QTY.
* TREATED PINE	DEB	132 x 85 x 85	1
* TREATED PINE	DEAC	132 x 84 x 84	1
* TREATED PINE	DEPTC	27 x 115 x 115	1
* TREATED PINE	DQBSC	77 x 77 x 93	1
* TREATED PINE	DEBSC	77 x 77 x 128	1
ZINC ALLOY	DCB	80 x 80 x 50	1













Fixings

TIMBER / FINISH	CODE	SIZE (mm)	QTY.
ZINC STEEL	DECKIT	-	1
ABS	DCVRB	97 x 62 x 12	1 Pair



CODE



SIZE (mm)

QTY.

Tread Strings TIMBER / FINISH

TREATED	PINE	DS3	1130 x 760 x 38	1
TREATED	PINE	DS5	1135 x 760 x 38	1
	190 270	995	190 275	DS3 3 TREAD DECK STRING 245 x 868mm
1655	HAT DSS HATCH DECKING PANEL 0 x 760 x 38mm			DSS 5 TREAD DECK STRING 245 x 1447mm

Decking Balustrades - made to last

Regulations & Standards

All of our systems have been independently tested to conform with all the relevant Building Regulations in the UK. The systems all conform to BS6399 - Part 11966, Loadings for Buildings, our systems all conform to the latest EU standards. You can be certain when you install or specify Cheshire Moulding Balustrade systems they conform to all the latest standards - for full details please see our trade brochure or website.

Cheshire Moulding are also proud to be full members of the Timber Decking and Cladding Association. This organisation gives expert advice and guidance to ensure high quality decking and associated structures. Our products are also Deck-Mark and Deck-Mark Plus certified to ensure we comply with the latest ISO guidelines.

Cheshire Mouldings also fully support and are able to supply FSC® certified products from responsibly managed forests. We are also able supply PEFC certified products from sustainable forests. Details of which products are certified under each scheme are listed in this brochure. We use FIRA to test our products to the relevant standards.

Timber Pre Treatments

Softwood outdoor balustrade components are treated to make them last for 15 years. They are pressure treated with Celcure AC - 500. Initially, this has a green appearance, but it weathers to a honey brown before eventually fading to grey. It can be painted or stained to match any outdoor colour scheme.

Treatment & Maintenance

All balustrade components should be treated annually with a seal, stain or oil treatment. For all balustrade components, hardwood or softwood, follow carefully the seal, stain or oil recommendations of the manufacturer and test on an off-cut or hidden surface.

Use a cloth, slightly heated water and a mild detergent for items such as glass and alloy posts or rails. Do not polish or employ abrasive cleaners and scourers.

Softwood

As standard, timber decking materials from Cheshire Mouldings are made from softwood Scots Pine. There is a natural tendency as the timber weathers for there to be minor surface checking and splitting, caused by the variation in moisture content and the effects of wetting and drying out. These surface defects do not harm the decking structure.

As with balustrades, decking should have a proprietary clear water repellant, semi-transparent seal or decking oil applied, for the sake of protection and enhancement. Make sure that the decking is dry before you start. Test by sprinkling drops of water over the surface and if the wood does not absorb the moisture let it dry out and retest before carrying out the work.

Note that newly-laid decking should not have any finish applied until it has weathered properly.

Add an end-seal preservative to any surface that has been exposed by drilling or cutting.

FSC® certified products available upon request.















Visit our easy-to-use online planning service at:

www.planyourdeck.co.uk

Visit our easy-to-use online plan plan plan your DEC

ASSISTANCE

Any questions? Please call our technical helpline:

Freephone 0800 085 3475



Our range of beautiful porches, ranging from the simple Flat Roof to the Apex Canopy, have been developed to be both easy to install as well as long lasting and durable. All components are pre-drilled ready to screw together and ready to paint, stain or varnish to complement your décor. The simple way to add style to your home.

Flat Roof Canopy

These stylish porch canopies and accessories will transform the exterior of any home.





Flat Roof Canopy (Pine)

1736mm

CODE SIZE (mm) QTY.
PORCHO03 1736 x 1124 x 661 1

Apex Canopy (with Optional Side Panel Kits)

Transform the exterior of your home and provide some welcome shelter on rainy days with the apex porch.



Side Panel Kits

Pre-drilled ready to screw together, and ready to paint, stain or varnish.

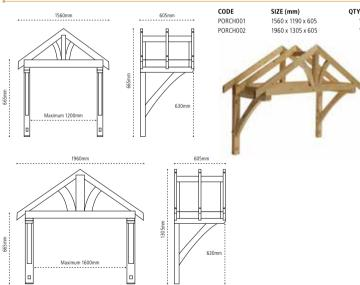


Porch Finial

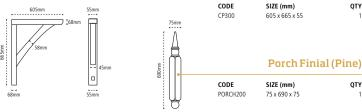
The perfect decorative addition to an Apex porch. Simply cut the finial and place onto your finished porch.



Apex Canopy (Pine)



Gallows Bracket (Pine)



Cheshire Mouldings - Our Ranges

Cheshire Mouldings Trade don't just have an outstanding range of Decking and Porches, but also offer market leading products in the following areas:

Stairparts

A fabulous range of stair parts to transform any home. With styles and systems from the modern Clarity to the traditional Benchmark our products mix styles and materials to enhance any home.

For the first time ever, our entire range has been pulled together into one simple brochure - from stair parts to mouldings and from doors to flooring all our merchant orientated products are now in one easy to use brochure.

Doors

Our range of doors are the perfect combination of quality, durability and design to enhance any interior. With styles from traditional to contemporary, our collection has something to suit every room.

Flooring

Updating existing flooring is one of the easiest ways to give a room a new lease of life. Our systems range from laminate through engineered to solid wood giving a perfect solution for every home.



Mouldings

Updating flooring is one of the easiest ways to give a room a new lease of life. With ranges from laminate to engineered to solid wood we have a perfect solution for every home and budget.

Handy Packs

From PSE to Sawn and Treated wood through to Skirtings and Architraves our Handy Packs come with the Cheshire Mouldings guarantee of quality and durability.

Care Deers Software The property of the control of

Sheet Materials

From MDF to Hardboard through to Melamine, Plywood, OSB and Chipboard our Sheet Materials range is perfect for any job.

Order your copy of our new Trade Product Guide for free today!

To find out more about our range of products simply call us on **0800 0853475** go to **www.cheshiremouldingstrade.co.uk** and register to receive our latest Trade Product Guide or go to **www.cheshiremouldings.co.uk** to see the product range.

CHESHIRE I I MOUIDINGS TRADE

Cheshire Mouldings & Woodturnings Ltd

Cheshire House, Unit 4 Abbotsfield Road, St. Helens, WA9 4HU

Telephone

+44 (0)1744 811 545

Facsimile

+44 (0)1744 811 475

Fmail

enquiries@cheshiremouldings.co.uk

Mehsite

www.cheshiremouldings.co.uk

Technical Helpline: Freephone 0800 085 3475

Follow us for all the latest news and updates



CheshireMouldings1



@CheshireMould



Cheshire Mouldings and Woodturnings Ltd



@cheshiremouldings











